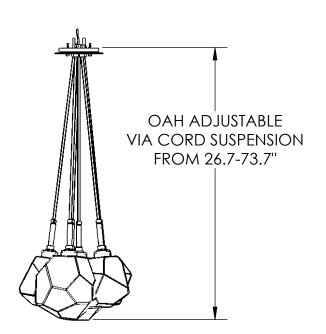
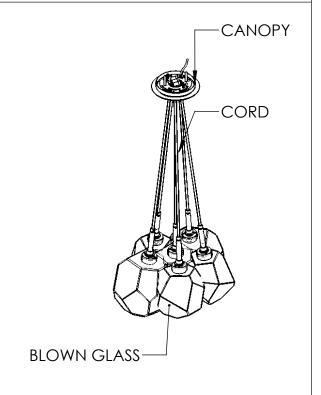
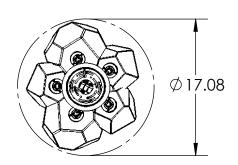
HAMMERTONSTUDIO[®]

SPECIFICATION DRAWING

Collection: GEM Product #: CHB0039-0F



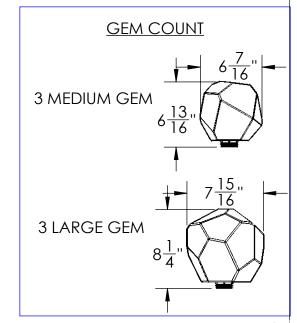




NOTE
DRIVER TO BE INSTALLED IN J-BOX.
MINIMUM SIZE OF J-BOX REQUIRED IS
4" L x 4" W x 1.5" H

ALL DIMENSIONS ARE IN INCHES UNLESS OTHERWISE STATED

Visit <u>hammertonstudio.com</u> for product options and specifications.



10/24/2022 E

Mounting Packet: Y	Weight(lbs.): 10	Electrical Type: LED CCT: 2700/3000		CCT: 2700/3000 K
UL Location: DRY		Elec. Qty:3	Wattage: 16 Voltage: 120	
Finish: SEE WEB SITE FOR OPTIONS		Source Lumens: Ambient: 1025		
Top Diffuser: CLOSED METAL		Dimmable: Forward/Reverse Phase To 1%		
Bottom Diffuser: CLOSED GLASS		CRI: 93+	Powe	er Factor: >0.9
l				

All fixtures created by Hammerton are handcrafted by artisans. Dimensions may vary up to 7/8".

© Copyright 2021. All rights in design, detail or invention of this drawing are reserved as the property of Hammerton. Any imitation or adaptation without written consent is strictly prohibited.

Hammerton Inc. 217 Wright Brothers Dr. Salt Lake City, UT 84116 (801)973-8095

